Visit Procedures & Form Completion

MTN 005 Study-Specific Training

Where are these procedures described?

- Protocol Table 4 (Screening)
- Protocol Table 5 (Enrollment)
- ✓ Protocol Table 6 (Follow-up Visits)
- Protocol Table 7 (16-Week/Study Termination Visits)
- ✓ SSP Section 7 (Checklists)
- Appendix I of the protocol

Visit Checklists

- Each site should develop visit checklists for each study visit
- ✓ Examples are provided in SSP Section 7
- Checklists may vary by cohort (IVR vs. no-IVR)
- Checklists should be designed so that procedures are listed in logical order according to visit flow

Order of Presentation

□ Per visit, we will cover:

- ✓ Visit procedures
- ✓ Form completion
- ✓ Relevant checklists and exam details

Screening Procedures



Complete Physical Exam



What Must Be Included?

See Appendix III of the protocol


- Height (may be omitted after the Enrollment Visit)
- Weight (may be omitted after the Enrollment Visit)
- Vital signs
 - Temperature
 - Pulse
 - Blood pressure

- General appearance
- Abdomen
- Other components as indicated by participant symptoms

Eligibility Checklist



Screening Forms





Enrollment Procedures

	name (print)
SIGN HERE	signature

Enrollment Forms





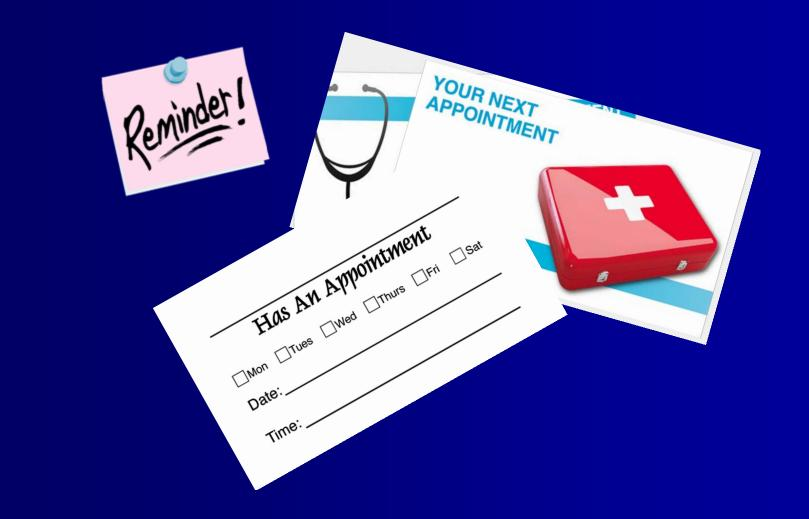
Randomization











Follow-Up Visit Forms






Termination / 16-Week Visit



Termination / 16-Week Visit Forms





Interim Visit



Interim Visit Forms

